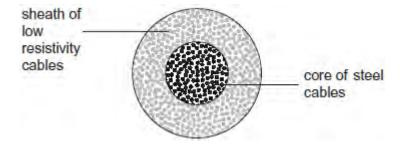
- Q1.When fully charged the 2.0 mF capacitor used as a backup for a memory unit has a potential difference of 5.0 V across it. The capacitor is required to supply a constant current of 1.0 μ A and can be used until the potential difference across it falls by 10%. For how long can the capacitor be used before it must be recharged?
 - **A** 10 s
 - **B** 100 s
 - **C** 200 s
 - **D** 1000 s

(Total 1 mark)

Q2.The overhead cables used to transmit electrical power by the National Grid usually consist of a central core of steel cables surrounded by a sheath of cables of low resistivity material, such as aluminium.



What is the main purpose of the steel core?

- A To force more current into the outer sheath.
- **B** To provide additional current paths through the cables.
- **C** To reduce the power lost from the cables.
- **D** To increase the mechanical strength of the cables.

Q3.Three identical cells, each of internal resistance *R*, are connected in series with an external resistor of resistance *R*. The current in the external resistor is *I*. If one of the cells is reversed in the circuit, what is the new current in the external resistor?

- A $\frac{I}{3}$
- B $\frac{4I}{9}$
- $C \qquad \frac{I}{2} \qquad \bigcirc$
- D $\frac{2I}{3}$

(Total 1 mark)

Q4.In a cathode ray tube 7.5×10^{15} electrons strike the screen in 40 s. What current does this represent? Charge of the electron is 1.6×10^{-19} C.

- **A** $1.3 \times 10^{-16} \text{ A}$
- **B** 5.3 × 10⁻¹⁵ A
- **C** $3.0 \times 10^{-5} \text{ A}$
- **D** 1.2 × 10⁻³ A

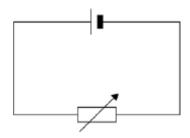
Q5.A cylindrical conductor of length I, diameter D, and resistivity ρ has a resistance R.

What is the resistance of another cylindrical conductor of length l, diameter $\frac{p}{2}$, and resistivity ρ ?

- A 8R
- B 4R
- C 2R
- D R

(Total 1 mark)

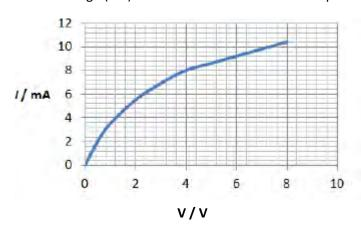
Q6.The cell in the circuit has an emf of 2.0 V. When the variable resistor has a resistance of 4.0 Ω , the potential difference (pd) across the terminals of the cell is 1.0 V.



What is the pd across the terminals of the cell when the resistance of the variable resistor is 12 Ω ?

- **A** 0.25 V
- **B** 0.75 V
- **C** 1.33 V
- **D** 1.50 V

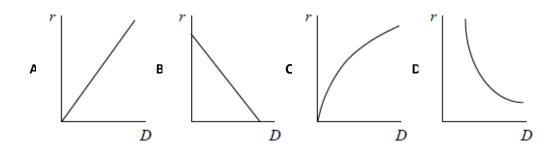
Q7.The graph shows the current–voltage (*I–V*) characteristics of a filament lamp.



What is the resistance of the filament when the potential difference (pd) across it is 4.0 V?

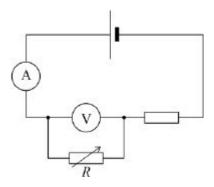
- Α 500 Ω
- **B** 1700 Ω
- C 2000 Ω
- **D** 6000 Ω

Q8. Which graph shows how the resistance per unit length r of a wire varies with diameter D of the wire?



- A 0
- В
- C
- D o

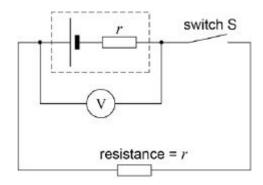
Q9.In the circuit shown in the diagram the cell has negligible internal resistance.



What happens to the reading of both meters when the resistance of R is decreased?

	Reading of ammeter	Reading of voltmeter	
Α	increases	increases	0
В	increases	decreases	0
С	decreases	increases	0
D	unchanged	decreases	0

Q10.In the circuit shown, V is a voltmeter with a very high resistance. The internal resistance of the cell, r, is equal to the external resistance in the circuit.



external resistance

Which of the following is not equal to the emf of the cell?

Α	the reading of the voltmeter when the Switch S is open	0
В	the chemical energy changed to electrical energy when unit charge passes through the cell	0
С	twice the reading of the voltmeter when the switch S is closed	0
D	the electrical energy produced when unit current passes	0

Q11./	Q11. An electric motor of input power 100 W raises a mass of 10 kg vertically at a steady speed of 0.5 m s ^{-1} . What is the efficiency of the system?					
	Α	5%	0			
	В	12%	0			
	С	50%	0			
	D	100%	0			
			(Total 1 mai	r k)		
Q12.		•	acitor is charged using a constant current of 10 μ A for 20 s. What is the energy y the capacitor?			

(Total 1 mark)

2 × 10⁻³ J

 $2 \times 10^{-2} \text{ J}$

 $4 \times 10^{-2} \text{ J}$

 $4 \times 10^{-1} \text{ J}$

Α

В

C

D

Q13.		In par	rts (i) and (ii) circle the letter that corresponds to the correct answer.	
	(i)	(i) The resistance of a negative temperature coefficient (ntc) thermistor		
		Α	increases as temperature increases.	
		В	is constant at temperatures below 0 °C.	
		С	increases as temperature decreases.	
		D	falls to zero when a critical temperature is reached.	(1)
				(1)
	(ii)	The	unit of potential difference can be expressed as	
		Α	C 5 ⁻¹	
		В	J C-1	
		С	V A ⁻¹	
		D	J A ⁻¹	(1)
			(Tota	l 2 marks)
Q14.	cap	acitanc	periments to pass a very high current through a gas, a bank of capacitors of total ce $50~\mu\text{F}$ is charged to $30~\text{kV}$. If the bank of capacitors could be discharged completely nat would be the mean power delivered?	in
	Α	22 k	«W	
	В	110 k	kW	
	С	4.5 N	MW	
	D	9.0 N		
			(Tota	al 1 mark)

Q15.	(a) Define the <i>electromotive force (emf)</i> of an electrical power supply.
(b)	Explain why, when a battery is supplying a current to a circuit, the voltage measured between its terminals is less than its emf.
(c)	In the circuit shown in the figure below the voltmeter has a very high resistance and the
(c)	resistance of the ammeter is negligible. The motor M is being tested using a battery with an emf of 9.00 V.
s	(i) State the reading on the voltmeter when the switch S is open.

(2)

(2)

voltmeter reading

When S is closed and the motor is allowed to run freely the voltmeter reading is 8.41 V and the ammeter reads 0.82 A. Calculate the internal resistance of the battery.
internal resistance
Explain why the ammeter reading is greater than 0.82 A when the motor does work by lifting a load.
(Total 9 marks

Q16.The resi	istance of a metalli	ic conductor	increases with	temperature	because, at h	igher
tempe	eratures,					

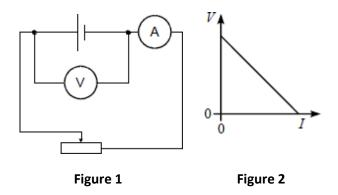
- A more electrons become available for conduction
- **B** the conductor becomes a superconductor
- **C** the amplitude of vibration of lattice ions increases
- **D** the length and cross-sectional area of the conductor both increase

(Total 1 mark)

Q17.A 1.5 m length of wire has a cross-sectional area 5.0×10^{-8} m 2 . When the potential difference across its ends is 0.20 V, it carries a current of 0.40 A. The resistivity of the material from which the wire is made is

- **A** $6.0 \times 10^7 \Omega \text{ m}$
- **B** 1.7×10^{-8} Ω m
- **C** $1.1 \times 10^6 \,\Omega \, \text{m}$
- **D** $9.4 \times 10^{-7} \,\Omega \,\text{m}$

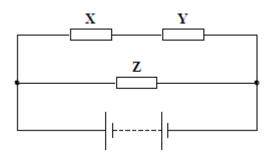
Q18.The circuit in **Figure 1** is used to investigate how the potential difference V between the terminals of a cell varies as the current I in the circuit changes. **Figure 2** shows the graph of the results.



Which one of the following can be deduced from the gradient of the graph?

- A The internal resistance of the cell
- **B** The e.m.f. of the cell
- **C** The power dissipated by the cell
- **D** The resistance of the variable resistor

Q19. Three identical resistors X, Y and Z are connected across a battery as shown.

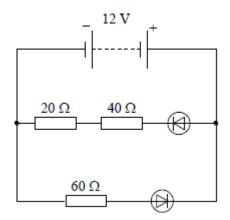


power developed in X

The ratio power developed in **Z** is

- A $\frac{1}{4}$
- $B = \frac{1}{2}$
- **C** 1
- **D** 2

Q20.The 12 V battery in the circuit shown has negligible internal resistance. The diodes have 'ideal' characteristics.



The current through the battery is approximately

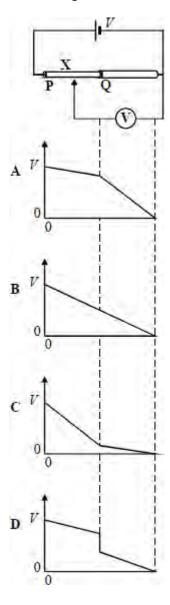
- **A** 0 A
- **B** 0.10 A
- C 0.20 A
- **D** 0.40 A

(Total 1 mark)

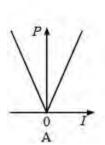
Q21.Copper metal is a good conductor of electricity because copper atoms in copper metal

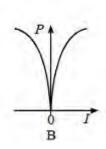
- A have gained an extra or "free" electron
- **B** are ionised so that both ions and "free" electrons can move
- **C** have a negative charge because of the "free" electrons
- **D** have lost an electron to form positive ions and "free" electrons

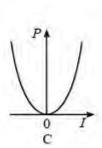
Q22.The diagram shows two wires, **P** and **Q**, of equal length, joined in series with a cell. A voltmeter is connected between the end of **Q** and a point **X** on the wires. The p.d. across the cell is **V**. Wire **Q** has twice the area of cross-section and twice the resistivity of wire **P**. The variation of the voltmeter reading as the point **X** is moved along the wires is best shown by

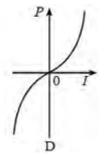


Q23.A metal wire is maintained at a constant temperature. Which one of the following graphs best represents the relationship between the dissipated power P and the current I in the wire?



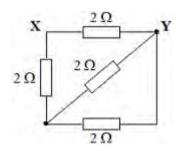






(Total 1 mark)

Q24.The diagram shows a network of four 2 Ω resistors.



The effective resistance, in Ω , between \boldsymbol{X} and \boldsymbol{Y} is

- **A** 0.5
- **B** 1.2
- C 1.7
- **D** 2.0

Q25. Two resistors R_1 and R_2 are made of wires of the same material. The wire used for R_1 has half the
diameter and is twice as long as the wire used for R_2 .

resistance of R₁

What is the value of the ratio $resistance of R_2$?

- **A** 8
- **B** 4
- **C** 1
- **D** 0.5

(Total 1 mark)

Q26.A 1.0 k Ω resistor is thermally insulated and a potential difference of 6.0 V is applied to it for 2.0 minutes. The thermal capacity of the resistor is 9.0 J K⁻¹. The rise in temperature, in K, is

- **A** 1.3×10^{-3}
- **B** 8.0×10^{-3}
- **C** 0.48
- **D** 0.80